











Legend

Level of Service

	A/B	Good	
	C	Average	
	D	Acceptable	
	E	Congested	
	F	Severely Congested	

Source: Atlanta Regional Commission Travel Demand Model

